HM Series 100° Short Arm Soft Closing Concealed Hinge for Face Frame Cabinets 5/8"



Notable Features

- Short arm design for improved esthetics on face frame cabinets.

Specification

Opening Angle 100° **Function** Soft Close Plate Type Fixed Plate Cup Depth 11.5 mm **Cup Diameter** 35 mm **Drilling Distance** 3 mm

Door Thickness 14 mm - 22 mm Material Cold Rolled Steel

Height Adjustment Range 4 mm Overlay Adjustment Range 3.8 mm Depth Adjustment Range 3 mm **Finish** Copper Nickel

Packaging 200 Units per Carton

Cup Installation

Screw-on Press-in

Installation Method Code Installation Method Code Wood Screws S2 8 mm Dowels K5 Euro Screws **S4** 10 mm Dowels К6



Full Overlay

Code: HMT210K

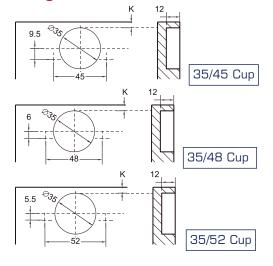
Additional Options: PP - Individual Hinge with Screws in

Sealed Bag

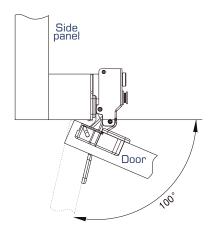
TP - Pair of Hinges with Screws in

Sealed Bag

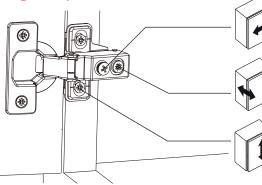
Boring Pattern



Dimensions



Hinge Adjustment



Horizontal Adjustment

Rotate the hinge arm screw to increase or decrease door overlay.

Depth Adjustment

Rotate the hinge arm cam to increase or decrease door gap.

Vertical Adjustment

Adjust the mounting plate to increase or decrease the door height.

Note:

The referenced adjustment range described is the product design range. The actual design of the cabinet and the drilling method may have a certain impact on the parameters.

